
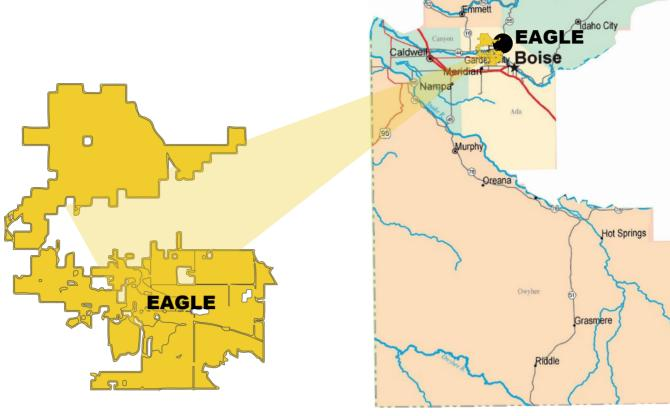
Labor Profile

Eagle has a dynamic and loyal civilian labor force of over 11,000 people, over 89% of these resident workers commute outside of the city for employment, representing a significant pool of workers eligible to work closer to home. Our competitive labor costs and quality of life are extremely attractive to talent. In retrospect, over 89% of the workers employed in Eagle are commuting in from areas outside the city limits.



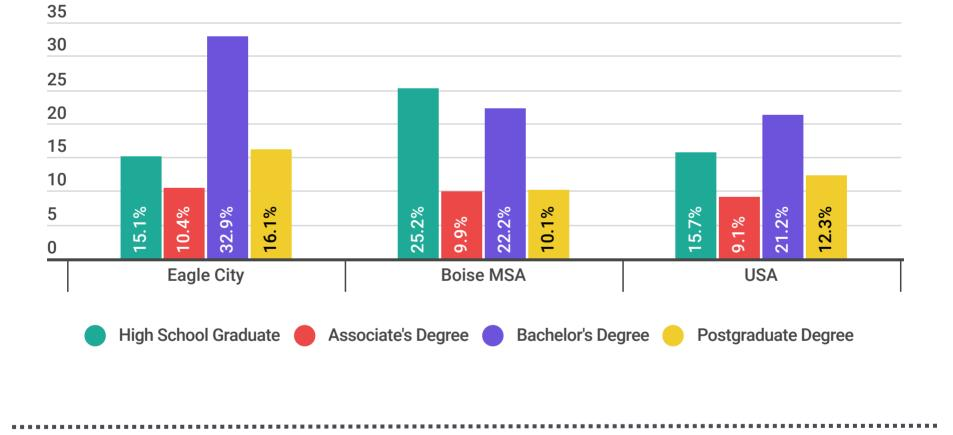
Labor Shed The Labor Shed Area is comprised of five (5) Crouch counties with a workforce of over 398,000 people. EAGLE daho City



Industry Sectors (MSA) by # of Employees

INDUSTRY	EMPLOYED	INDUSTRY	EMPLOYED
Health Care and Social Assistance	52,151	Finance and Insurance	15,108
Retail Trade	41,415	Other Services (except Public Admin)	14,956
Construction	32,023	Agriculture, Forestry, Fishing and Hunting	7,481
Manufacturing	20	Arts, Entertainment and Recreation	6,731
Accommodation and Food Services	28,976	Real Estate and Rental and Leasing	5,913
Admin and Support	26,787	Management of Companies and Enterprises	4,949
Educational Services	24,711	Information	3,713
Professional, Scientific & Technical Services	22,637	Utilities	1,453
Public Administation	20,035	Mining, Quarrying, and Oil and Gas Extraction	279
Transportation and Warehousing	16,241	Wholesale Trade	16,088

Educational Attainment



Wages (Eagle)

Occupation	Mean Annual Wages
Office and Administrative Support	\$39,500
Sales and Related	\$44,100
Food Preparation and Serving Related	\$25,100
Construction and Extraction	\$44,700
Management	\$93,900
Educational Instruction and Library	\$45,300
Business and Financial Operations	\$73,400
Transportation and Material Moving	\$38,400
Personal Care and Service	\$32,300
Healthcare Practitioners and Technical	\$86,700
Healthcare Support	\$33,000
Installation, Maintenance, and Repair	\$49,000
Production	\$39,500
Building and Grounds Cleaning and Maintenance	\$30,400
Computer and Mathematical	\$82,000
Arts, Design, Entertainment, Sports and Media	\$53,800
Architecture and Engineering	\$84,300
Protective Services	\$46,300
Community and Social Services	\$49,700
Legal	\$93,100
Life, Physical, and Social Science	\$59,700
Farming, Fishing and Forestry	\$39,300

Sources on this page:

1. Census, On the Map, 2019 data

2. JobsEQ, 2021Q3 3.ACS 2015-2019

4. Community Planning Association of Southwest Idaho